Overview of Agrochemicals Sector

India Chem 2021 March 2021





Agenda

1.	Overview of Agrochemicals Industry	03
2.	Driving Growth & developing India as a Mfg. hub	07

Overview of Global & Indian Agrochemicals Industry

An Overview of Global Agrochemicals Industry

The Agrochemicals Industry is valued at around USD 208.6 Bn (2020) and is projected to reach USD 246.1 Bn in 2025 growing at a CAGR of 3.4%

Key highlights of the Global Agrochemicals Industry

- Growing demand for food supply due to the rapid growth in the human population has triggered agricultural intensification during the last few decades
- While North America is the fastest growing market, Asia Pacific is the largest market of agrochemicals
- The industry highly competitive market with the presence of several multinational companies.

Global Agrochemicals Market: Market Growth Rate, By Region, 2019



Trends in Global Agrochemicals Industry

Global growth of agrochemicals market can be attributed to increasing adoption in developing nations



Strong research funding by key manufacturers for new products is expected to drive growth in next 5 years

Production of sustainable bio-based agricultural products is projected to increase due to increasing instances of ban on several pesticides/fertilizers

Higher instances of ban on Crop protection Chemicals in major regions like North America & Europe has slowed overall growth rate of agrochemicals in these markets

Recent research studies indicate that the increasing usage of agrochemicals in both developed and developing nations is with the aim of attaining higher crop yields



Source: Mordor Intelligence, PwC Analysis

Overview of Agrochemicals Sector

PwC

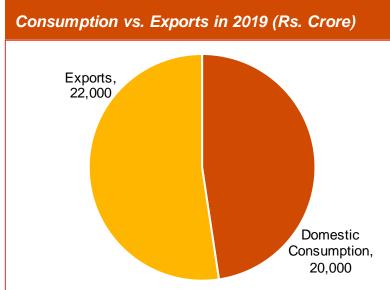
March 202

An Overview of Indian Agrochemicals Industry

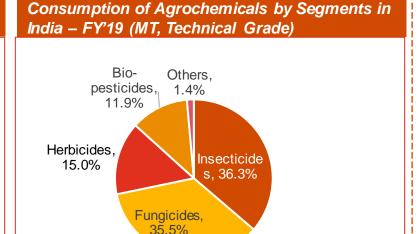
Indian Agrochemicals Industry was valued at around Rs. 42,000 Crore (~6 Billion USD) in 2019-20 and is expected to grow at a CAGR of around 8% till 2025

Key highlights of Indian Agrochemicals Industry

- · Indian is the fifth largest producer and the fourth largest exporter of agrochemicals
- Inadequate use of agrochemicals can lead to ~25-30% yield losses in medium to long term
- Scientific, timely and sustainable use of agrochemicals is essential to ensure food security and enhance farmer income







Source: Statistical database, Directorate of Plant Protection, Quarantine and Storage

Trends in Indian Agrochemicals Industry

Increasing focus towards digital avenues has improved decision making and enhanced traceability across the value chain



Evolving models like direct selling through FPOs and direct-to-consumer (D2C) platforms like e-commerce are impacting the entire ecosystem



Increasing focus on diversification into specialty nutrients products such as biofertilizers, biostimulants, micronutrients and organic products

Monetization of farming services such as spraying of agrochemicals and direct-to-farm delivery of agri-inputs

Increasing interest of farmers towards solutions like 'product as a service', mobile app based advisory market information etc.

Challenges of Indian Agrochemicals Industry

Indian Agrochemicals Industry is facing few challenges which can limit its growth in future

Lack of awareness

- Average farmer lacks scientific knowledge of agronomy and agrochemical usage
- High reliance on recommendations by agrochemical dealers
- Imbalance in agrochemical usage has been limiting the crop yields

High reliance on generic molecules

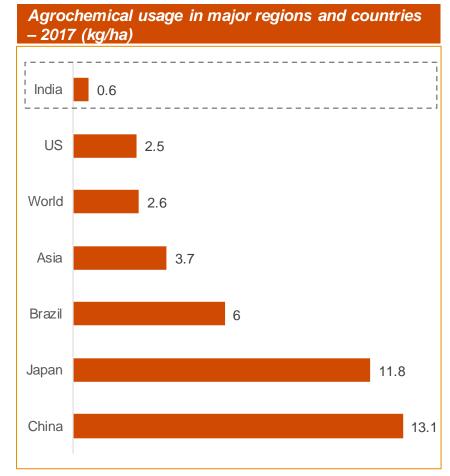
- Low adoption of specialty molecules due to unaffordability and awareness
- Preference towards the use of time-tested genetic molecules
- High R&D costs and complex registration process limiting improved products in the market

Regulatory challenges

- Complex, costly and time-consuming registration process
- Registration of new molecules remains a forte of large global players
- Only 273 molecules registered in India, compared to 473 molecules in EU and 527 molecules in Japan
- Limited efforts towards improving R&D infrastructure and registration process

Low usage of agrochemicals

- Only 0.6 kg/ha of agrochemical is used in India (6 times lower than the average usage in Asia & 4 times lower than global average)
- High reliance on generic and bulky products imply significant gap between current and optimal usage



Source: FAOSTAT

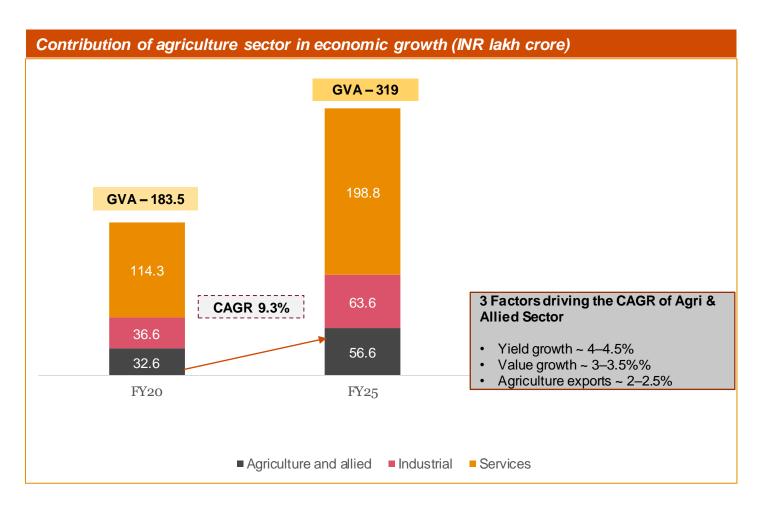
Source: European Commission; FAMIC Japan; Ministry of Agriculture and Farmer Welfare; FAOSTAT

Overview of Agrochemicals Sector

Driving Growth & developing India as a Global Manufacturing hub

Role of Agriculture and Agrochemicals in Economic Growth

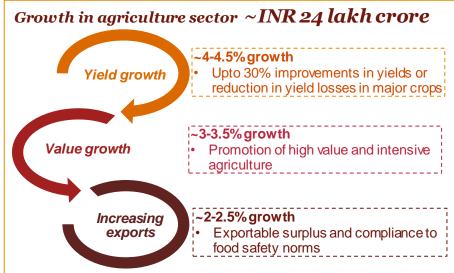
Agrochemicals will contribute to economic growth through industrial growth (direct) and improvements in agricultural output (indirect)





Direct incremental growth through increase in Agrochemical consumption

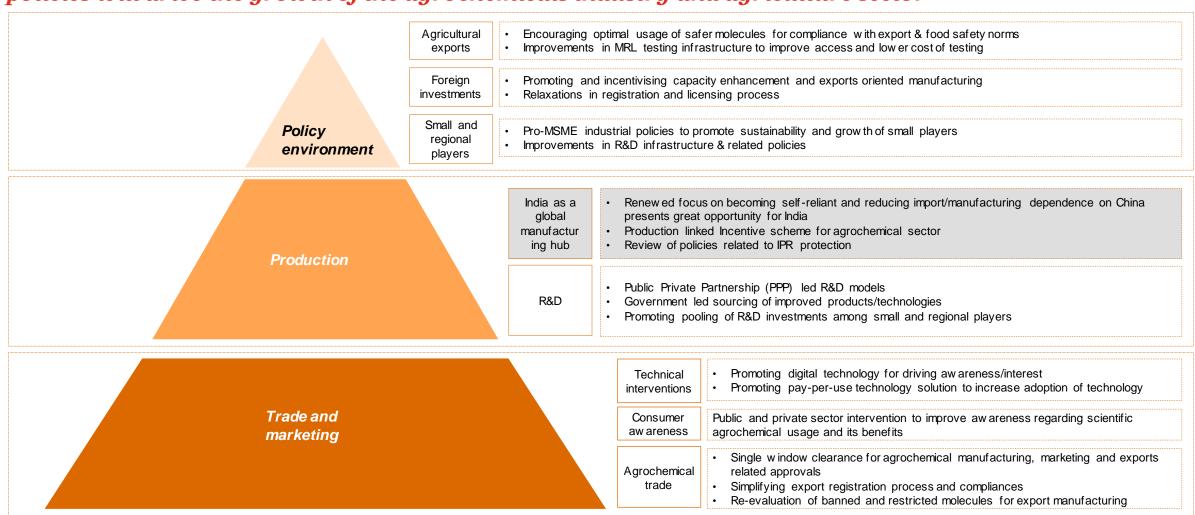
~INR 16,000 crores



March 2021

Growth Drivers for Indian Agrichemical Industry

Reforms related to trade, marketing, production, manufacturing, product registration, IPR and other policies will drive the growth of the agrochemicals industry and agriculture sector



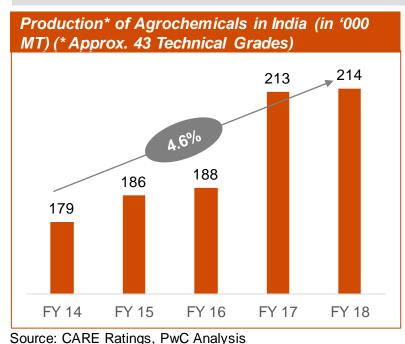
Overview of Agrochemicals Sector

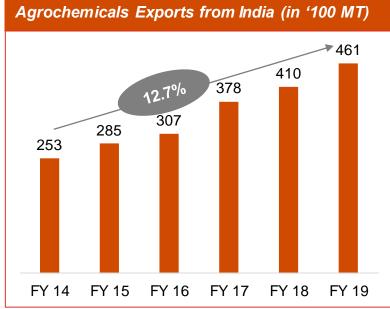
An Overview of Agrochemicals Manufacturing in India

India is 4th largest producer of agrochemicals globally, and 50% of the growth witnessed by the agrochemical companies in India (in last 5-6 years) has been driven by exports

Key highlights

- Both Production and exports of agrochemicals has grown substantially in last decade
- India is net exporter of agrochemicals (13th largest) & exports stood at USD 1.8 Bn. in 2018-19 compared to USD 510 Mn. in 2010-11
- Production of agrochemicals has grown at a CAGR of ~5% in last 5 years
- Regulatory ban has impacted the industry over last few years. For instance, the proposed ban on 27 products in 2020, is expected to impact the exports worth ~USD 0.5 Bn.





Over last decade, India has strengthened Manufacturing ecosystem of Agrochemicals 2009-10 2018-19 Technical ~125 Manufacturers ~800 ~1000 **Formulators** ~1.5 **Distributors** Lakhs Lakhs Technical Grade ~80 ~60 Pesticides Mfg. Capacity ~58% ~80% Utilization

Source: Statista, PwC Analysis

Source: FICCI, Industry Interactions

Overview of Agrochemicals Sector

India as a Global Manufacturing hub

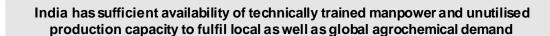
India can become "The Global Manufacturing Hub" for Agrochemicals due to number of favorable factors

India has unique advantage in catering to Domestic as well as Global Agrochemical Markets

Low Cost

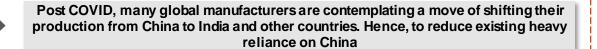
Over past decade, India has developed a unique advantage by mastering low cost manufacturing of agrochemicals (driven by availability of labour, tax benefits etc.)

Manpower & Production Capacity



Seasonal Domestic Demand & Low Usage India's domestic agrochemical demand is seasonal, hence providing an opportunity to cater to global markets. Moreover, agrochemical usage (kg/ha) is very low in India compared to other countries, which can drive manufacturing in future

Impact of COVID



Govt. Focus



Govt. has launched various schemes (Make in India, Start-up India, Production Linked Incentive Scheme etc.) in past decade, which will play a crucial role in transforming India into a global manufacturing hub

Sentiments from the Industry

We would need to rebalance our supply chain between China & rest of the world – India included - Leading Global Agrochemical Player

Govt. needs to speed-up the process of providing manufacturing/export licenses, so that India can become self sufficient

- Leading Indian Agrochemical Player

Govt. must help local manufacturers, so that India can scale/ strengthen its agrochemical manufacturing.

- Industry Association

Govt. needs to focus on strengthening local IPR laws to ensure viability of R&D investments in developing new molecules

- Leading Global Agrochemical Player

Owing to above factors & Industry Alignment, India can become a Global Manufacturing Hub for Agrochemicals in Future

Thank you

pwc.com

© 2021 PwC. PricewaterhouseCoopers. All rights reserved. PwC refers to the India member firm and may sometimes refer to the PwC network. Each member firm is a separate legal entity. Please see http://www.pwc.com/structure for further details.